Blucain by

MODEL BLMI-900A

MODULAR

Perfectly Crafted Cubes Every Time, Keeping Your Beverages and Events Cool and Refreshing.









Produces up to 873 lbs of ice daily

Units produce individual crescent ice cubes.



Durable stainless steel cabinet and evaporator

with removable air filter.



Easy cleaning system

How to disassemble for cleaning follow this youtube link: https://www.youtube.com/watch?v=J_G45cNlfks &t=185s



Digital Self Diagnostic System

Power switch is accessible without panel removal





/alid in the Continental United State



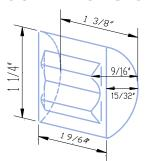
Service

- Panels easily removed and all components accessible for service.
- Removable/cleanable air filters.
- Allow 6" (15cm) clearance at rear, sides, and top for proper air circulation and ease of maintenance/service.

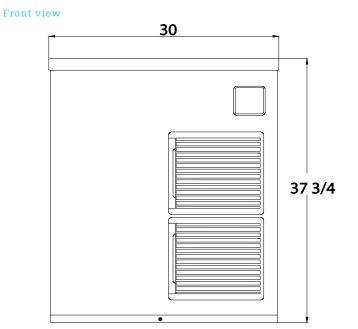
Plumbing

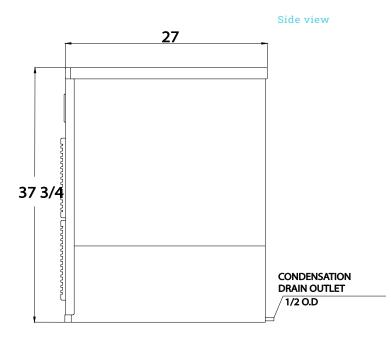
- Icemaker Water Supply Line: Minimum 3/8" Nominal DI Copper Water Tubing or Equivalent
- Icemaker Drain Line: Minimum 3/4" Nominal ID Hard Pipe or Equivalent

Cube Dimensions

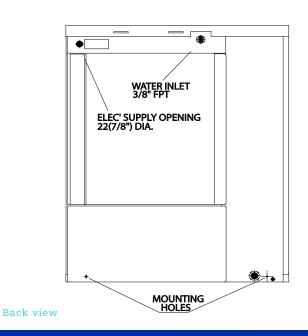


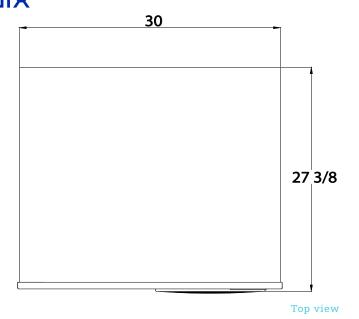
Approximate Size in inches, image not to scale.





Blueain by BLUENIX





Ice Production Air / Water Temp **Per Cycle** Lbs. per 24 hrs 70°/50°F 90°/70°F Lbs Cubes 14.35lbs 720 873lbs 743lbs Air 90°F / Water 70°F KWH Portable Water Gal. per 100 lbs. per 100lbs 4.5 kWh 18.1 gal

Air-Cooled Condenser Min. Circuit 9 **Amperage** Voltage 208-230V / 60Hz V/HZ/PH Shipping Weight 227 lbs / 103 kg Refrigerant

Operating Limits

Ambient Temp Range: 45 - 100° F

Water Temp Range: 45 - 90° F

Water Pressure: 30 - 100 PSIG

Voltage Range: 208 - 230V

BLUE AIR has right to change specifications without further notice.



This product may exprose you to chemicals including Diisononyl Phthalate(DINP), which is known to the State of California to cause cancer. For more information go to www.P65War nings.ca.gov.





orders@blueairfse.com



1.886.677.8500



223 W. Rosecrans Ave., CA 90248 9W. Shelton Terrace #A, Hillside, NJ 07205 T: 310.808.0102 T: 908-688-0970